Technical Information TI 240C/07/en No. 51505599

Sterilisable retractable assembly for pH/Redox measurement *CleanFit H CPA 475*

Retractable Assembly for pH/Redox Measurement in Tanks or Pipelines under sterile Conditions



















Quality made by Endress+Hauser





Applications

The retractable pH assembly CleanFit H CPA 475 is used wherever

- very exacting sanitary and hygienic demands are placed on the measuring equipment;
- the pH electrode is to be sterilised, calibrated or cleaned without interrupting the process;
- the pH electrodes are not to be removed between batches but must be kept wet;
- high-accuracy, low-maintenance, sterilisable pH electrodes are required.

Features and Benefits

- With 3A certificate (EHEDG certification pending)
- For 120 mm gel electrodes or 225 mm liquid KCl electrodes as well as oxygen sensor COS 21
- All parts in contact with the medium are made of stainless steel 1.4404 (AISI 316L), the seals consist of EPDM or VITON according to FDA recommendations
- Several adapter versions are available: dairy pipe, Varivent, APV, DN 50 / ANSI 2" flange or 2" clamp connection and DN 25 mounting adapter

High-quality products are produced in the foodstuffs industry and in the fermentation processes of the pharmaceutical and biotech industries. Product yield and quality are affected by minimal deviations of the pH value. A pH control system optimally adapted to the measuring task at hand helps save on costs.

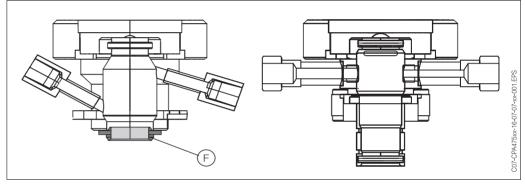


Function and system design

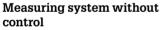
The retractable assembly CleanFit H CPA 475 can be used for reliable in-process pH and Redox measurement. The assembly has been designed as a sterilisable retractable assembly for food-stuffs, biotechnology and pharmaceutical applications and other processes with maximum demands on sanitation and hygiene. Without having to interrupt the process, the electrode can be

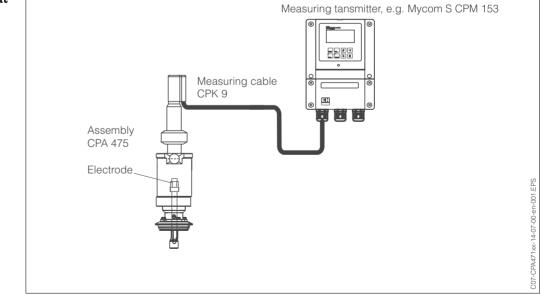
- separated from the process and moved to a rinse chamber manually or pneumatically;
- rinsed with water or cleaning solution;
- kept moist during interruptions in operation;
- removed;
- sterilised; or
- calibrated.

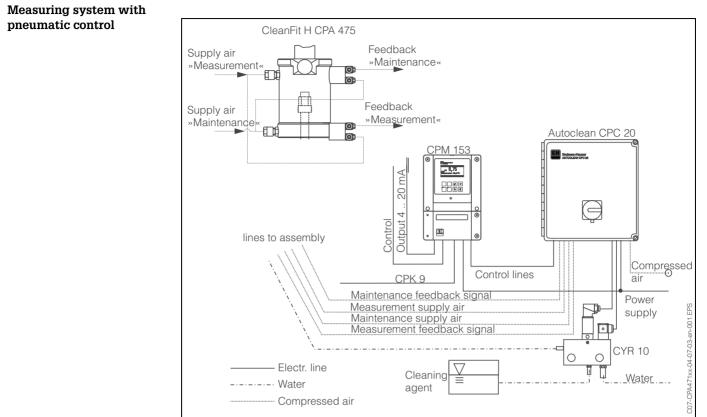
Those parts of the CleanFit H CPA 475 assembly which contact the medium are executed in stainless steel 1.4404 (AISI 316L). The seals are made of EPDM or Viton[®] according to FDA recommendations. Depending on the process connection, an 3A certificate (EHEDG certification is pending) is available for the assembly. All common process connections are available (see Process connections section).



Left: Rinse chamber with formed seal (F) Right: Rinse chamber for G 1¼ procces connection







Connections for pneumatic control of CPA 475 assembly.

The pneumatic version of the assembly is supplied with three-way connectors.

Auxiliary energy

Note:

Pneumatic connections for automatic assembly actuation	(if equipped accordingly) The CleanFit H CPA 475 assembly is operated with an air pressure of 4 to 6 bar. The air must be filtered (40 μ m) and free from water and oil. There is no continuous pressure demand. The air lines must have a minimum nominal diameter of 4 mm.			
	Note: If pressure increases to above 6 bar are possible (including short peak pressures), a pressure reducer must be installed.			
Connections for limit position detection (optional)				

2 1 A-CPA471xx-04-07-08-xx-001.EPS

Pneumatic limit switch (1: compressed air inlet, 2: compressed air outlet)

The lower limit switches are used for the »Measurement« function, the upper ones for the »Service« function.

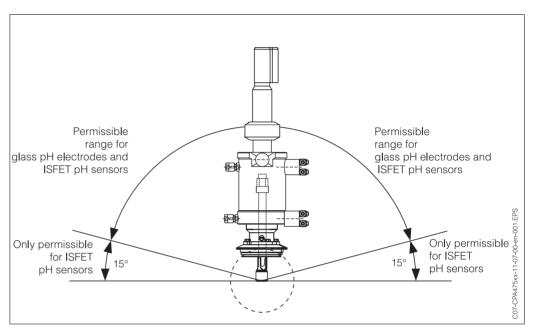
Operating conditions (installation)

Place of installation

The CleanFit H CPA 475 assembly is suitable for mounting on tanks or pipelines. A suitable socket must be available.

Note:

When glass electrodes are used, the minimum inclination of the centre axis of the assembly from the horizontal is 15° (see figure below). If the angle is less than 15°, the contact between the inside of the pH membrane and the internal lead (established by the electrolyte) is unreliable. When an ISFET pH electrode is used, assembly inclinations all the way to the horizontal are allowed.



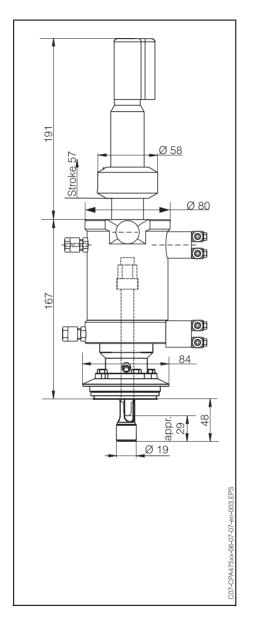
Assembly inclination ranges for glass pH and ISFET pH electrodes

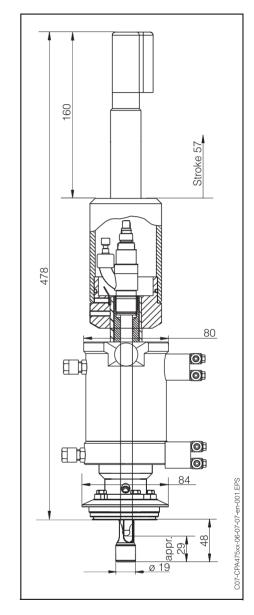
Ambient temperature	The ambient temperature must not drop below 0 °C.
(L)	Caution: Risk of damage due to frost!
	If temperatures below 0 °C are possible, heating of the assembly and any air and water lines is required.
Suitability for CIP/SIP cleaning	The assembly can be sterilised and cleaned. Depending on the process connection you have ordered, you may or may not receive an 3A certificate (EHEDG certification pending).
	Operating conditions (process)
Process temperature range	0 90 °C (depending on material selected and process pressure) up to 135 °C for version with stainless steel housing
Process pressure range	0 4 bar gauge pressure with manual actuation 0 10 bar gauge pressure with pneumatic actuation
	Pressure Material of assembly housing: p [bar] 10 6 6 6 10 10 10 10 10 10 10 10 10 10

Operating conditions (ambient)

Design

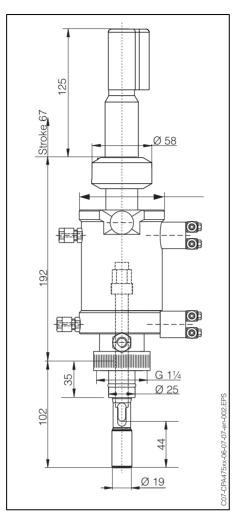
Design, dimensions





CleanFit H CPA 475 for electrode length of 120 mm, gel electrodes CPS 11, CPS 71, ISFET CPS 401

CleanFit H CPA 475 for electrode length of 225 mm, liquid KCl electrode CPS 41

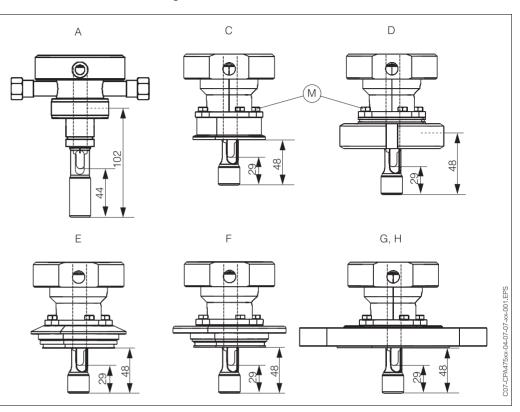


CleanFit H CPA 475 assembly with G 11/4 thread adapter nut

Weight	approx. 4 kg				
Materials in contact with medium	Electrode holder, standard: stainless steel 1.4404 (AISI 316L), surface roughness $R_a{=}0.8~\mu$ Seals: EPDM, VITON $^{@}$ with FDA approval				
Materials not in contact with medium	Housing: PA, stainless steel 1.4301 (AISI 304) Lubricant: PARALIQ [®] GTE 703 (mineral oil-free grease with USDA-H1 approval; manuf.: Klü Splash protection cover: POM				
Rinse connections	Rinse water pressure 2 6 bar 2 x G ¼ (internal), 2 x NPT ¼" (internal)				
Pneumatic connections / requirements	Pressure 4 6 bar (gauge pressure) Filtered air (40 μm), water-free, oil-free The air lines must have a min. nominal diameter of 4 mm.				
Limit switches	Pneumatic 3/2-way valve Electric limit switches				
Electrodes	Gel electrodes: Liquid KCl electrode: Oxygen sensor:	120 mm (e.g. Orbisint CPS 11, ISFET CPS 401, CPS 71) 225 mm (e.g. Ceraliquid CPS 41) 120 mm (e.g. COS 21)			

Process connection

A: G 1¹/₄ internal thread (mounting adapter DN 25, straight or inclined), **C**: 2" clamp, **D**: dairy fitting DN 50 (DIN 11851), **E**: Varivent DN 50 ... 125, **F**: APV connection DN 50 ... 100, **G**, **H**: DN 50 PN 10 / ANSI 2" flange, 150 lbs





Immersion depths in mm

Note:

Process connections C, D, E, F, G and H are exchangeable (by removing the nuts; very simple replacement).

Certificates and approvals

Suitability for food applications

3A approvals (EHEDG certification pending)

Ordering information

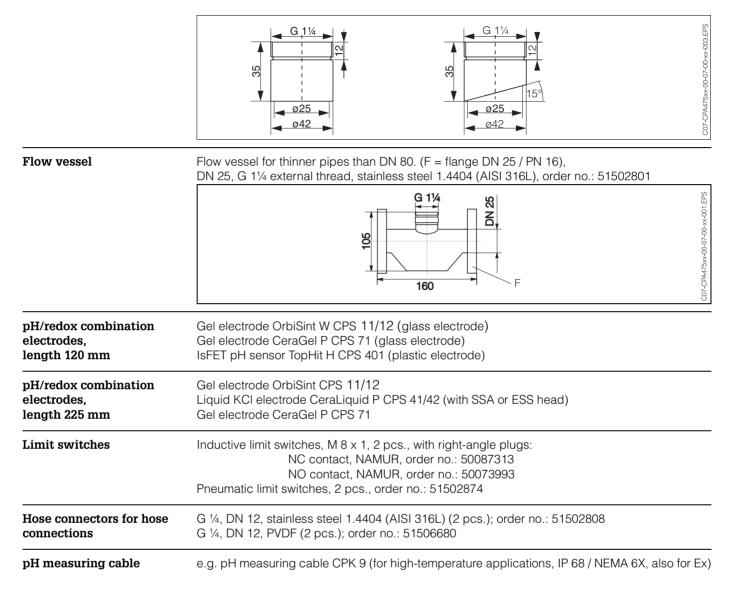
Product overview for CleanFit H CPA 475

	Dri	ive	tvpe	an	d lin	nit s	wito	ches
	A B C D E Y	Ma Pne Pne Pne	nual euma euma euma	drive atic v atic v atic v atic v	e (ca vitho vith 2 vith 2 vith 2	annot ut lin 2 pne 2 elee 2 elee	: be c nit sw euma ctric ctric	converted to pneumatic actuation) vitches (suitable for retrofitting) titic limit switches limit switches Ex limit switches ter specifications
		As 1 9	ssembly version Standard version Special version to customer specifications					
			Ele	ectro	ode	hol	der	
			A B Y	For	· KCI	elec	trode	es with Pg 13.5 es with Pg 13.5 hose connection head o customer specifications
				1 1 9	Up (po	to 50 ssib	le ele	pth n (depending on process connection) actrode lengths: gel el. = 120 mm, liquid KCl el. = 225 mm) ion to customer specifications
					As	sem	nbly	material (in contact with medium)
					 A In contact with medium: 1.4404 (316L), with PA housing B In contact with medium: 1.4404 (AISI 316L), with 1.4571 (AISI 316Ti) housing C In contact with medium: 1.4404 (316L), with test certificate 3.1B to EN10204 with PA housing D In contact with medium: 1.4404 (316L), with test certificate 3.1B to EN10204 with 1.4571 (AISI 316Ti) housing Y Special version to customer specifications 			
						Se	al m	naterial (in contact with medium)
						1 2 9	EPC VIT(, , , , , , , , , , , , , , , , , , ,
							A C D E F G H Y	G 1¼ internal thread (union nut), no certificate Tri-Clamp, 2" Dairy fitting DN 50 (DIN 11851) Varivent DN 50 125 APV DN 50 100 Flange, DN 50 Flange, ANSI 2" Special version to customer specifications
								Optional equipment
								 With rinse fitting, 2 x G ¼ internal thread With rinse fitting, 2 x NPT ¼" internal thread
CPA 475-								complete order code

Accessories

Welding socket

G1¼, straight, stainless steel 1.4404 (AISI 316L) ; order no.: 51502798 G1¼, inclined 15°, stainless steel 1.4404 (AISI 316L); order no.: 51502799



Supplementary documentation

Supplementary	Technical Information OrbiSint CPS W 11/12/13, TI 028C/07 (order no. 50052557)
documentation	Technical Information CeraLiquid P CPS 41/42/43, TI 079C/07 (order no. 50058726)
	Technical Information CeraGel P CPS 71, TI 245C/07 (order no. 51505836)
	Technical Information TopHit H CPS 401, TI 283C/07 (order no. 51506689)

Endress + Hauser Gmbh+Co. Instruments International P.O. Box 2222 D-79574 Weil am Rhein Germany

Tel. (07621) 975-02 Fax (07621) 975-345 http://www.endress.com info@ii.endress.com

